Institution: (204255001)

User ID: C2042551

Screening Questions

Please answer these questions carefully. The answers you provide will determine which screens you will be asked to complete for this data collection.

1. Does your institution provide On-campus Student Housing Facilities?

0



• Yes. (If Yes is selected, you must enter the number of student housing facilities below and enter Fire Statistics for each facility.)



2. Does your institution have any noncampus buildings or properties?





3. Have you combined statistics that you received from the local or state police with your institution statistics for this report? If you answer No to this question, you will be asked to provide the data you received from the local and state police separately.

- Yes. Local and/or state law enforcement agencies provided us with statistics that we are combining with statistics collected by our campus security authorities.
 - No. We are not combining the statistics because we cannot determine whether the statistics we obtained from local and/or state law enforcement

agencies are for on-campus incidents or public property incidents.

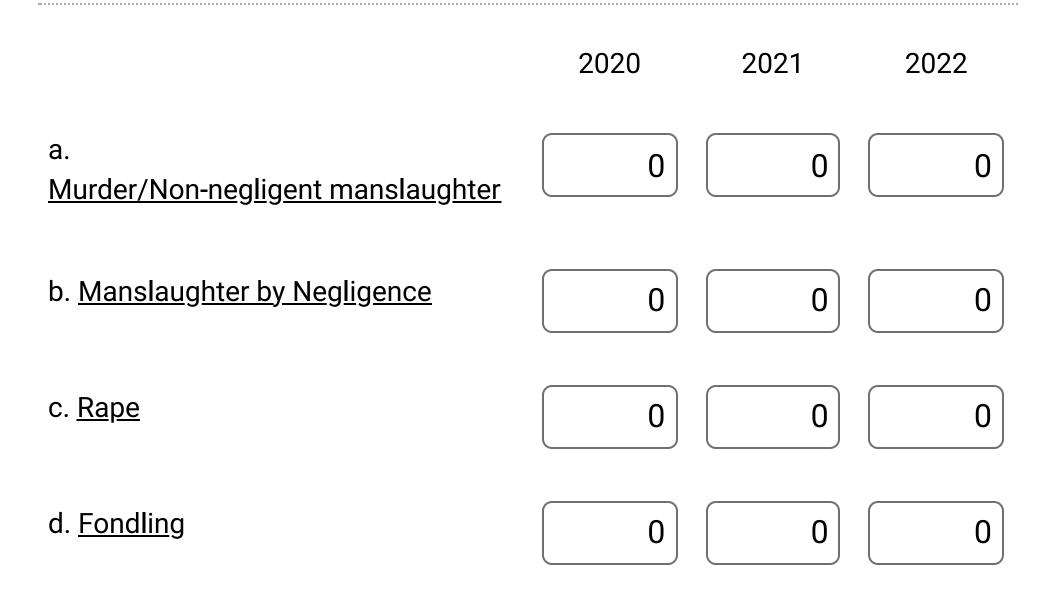
- Not available. We cannot determine if the statistics we obtained from local and/or state law enforcement agencies are for our Clery geography.
- Not available. We made a good-faith effort to obtain statistics from local and/or state law enforcement agencies, but the agencies did not comply with our request.

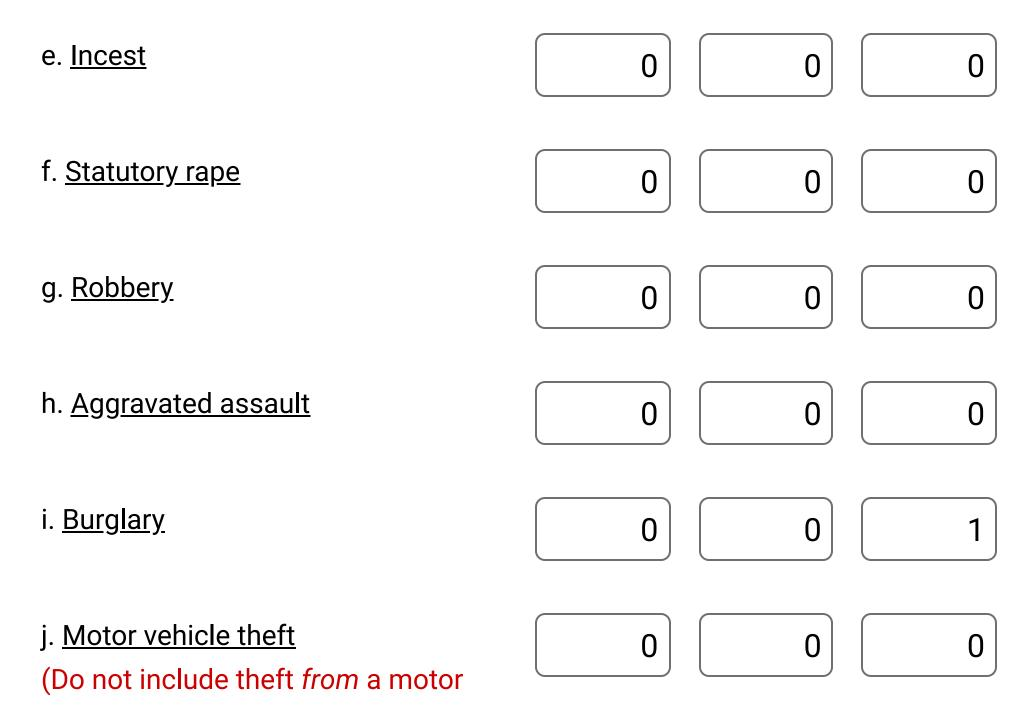
Criminal Offenses - On campus

For each of the following criminal offenses, enter the number reported to have occurred <u>On Campus</u>.

Criminal offense

Total occurrences On campus





k. Arson



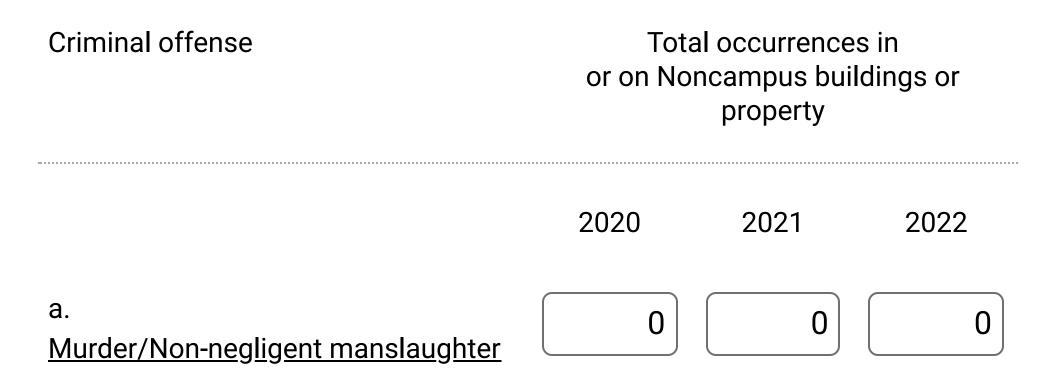
Caveat:

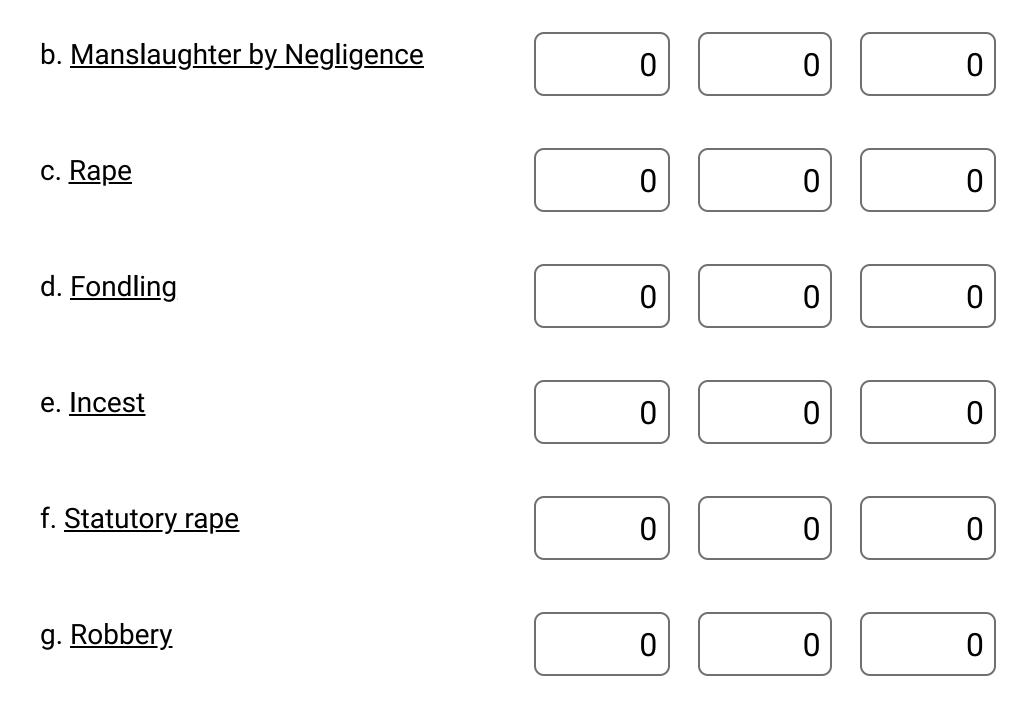
If you have changed prior years' data, you must add a caveat explaining the change. Use the following format: "For (YEAR), Line (X) was changed from (A) to (B) because (REASON)."

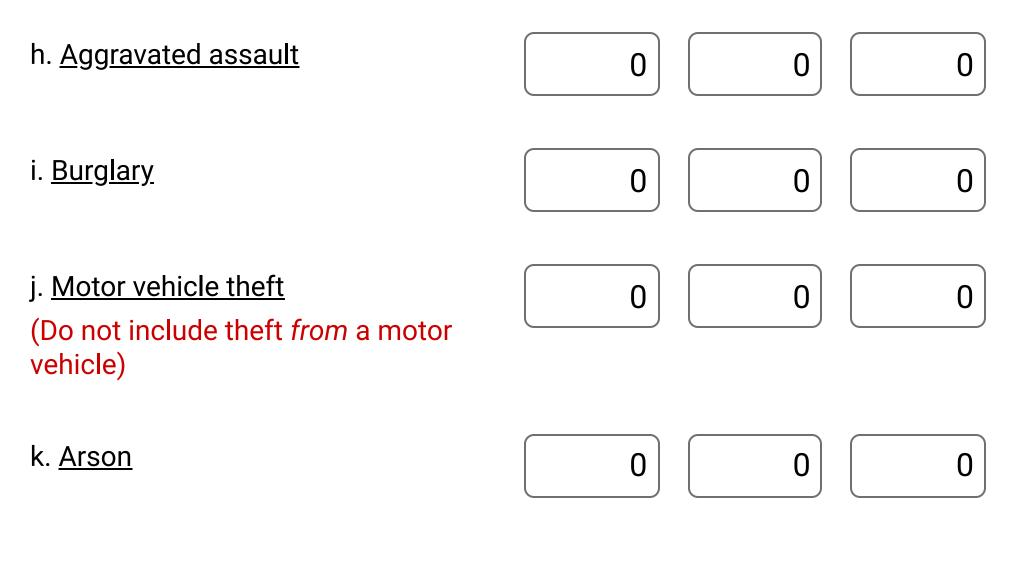
https://surveys.ope.ed.gov/campussafety/#/read-only-survey/204255001/crime?authToken=eyJhbGciOiJIUz11NilsInR5cCl6lkpXVCJ9.eyJ1bmlxdWVfbmFtZSl6lkMyMDQyNTUxliwiaHR0cDovL3NjaGVt... 7/2

Criminal Offenses - Noncampus

For each of the following criminal offenses, enter the number reported to have occurred in or on <u>Noncampus</u> buildings or property.







Caveat: If you have changed prior years' data, you must add a caveat explaining the

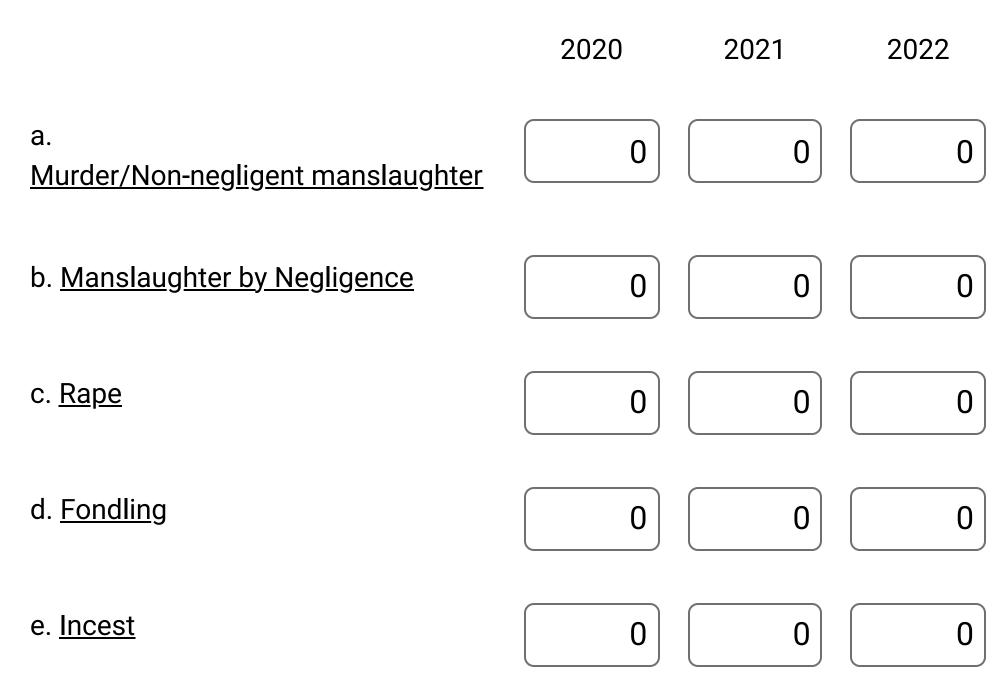
change. Use the following format: "For (YEAR), Line (X) was changed from (A) to (B) because (REASON)."

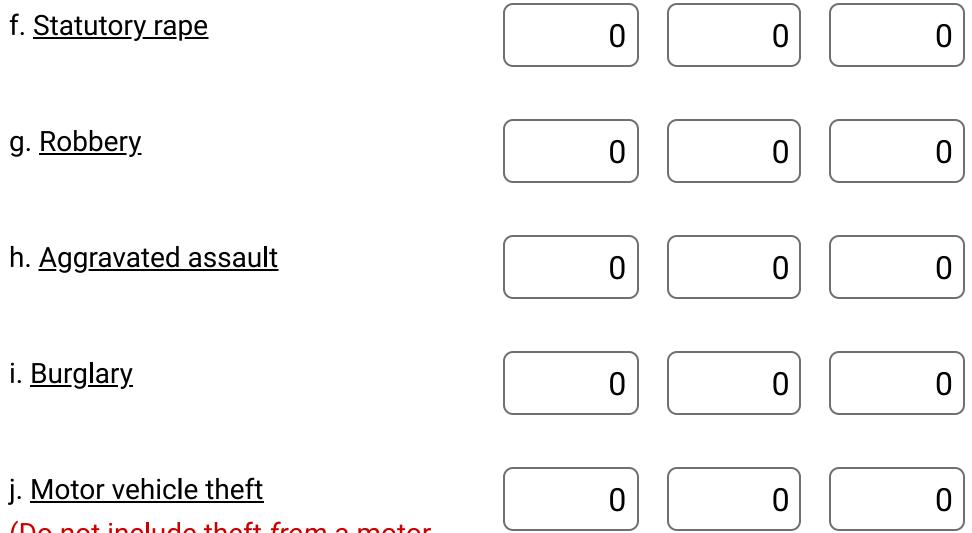
Criminal Offenses - Public Property

For each of the following criminal offenses, enter the number reported to have occurred on <u>Public Property</u>.

Criminal offense

Total occurrences on Public Property





(Do not include theft *from* a motor vehicle)





Caveat:

If you have changed prior years' data, you must add a caveat explaining the change. Use the following format: "For (YEAR), Line (X) was changed from (A) to (B) because (REASON)."

https://surveys.ope.ed.gov/campussafety/#/read-only-survey/204255001/crime?authToken=eyJhbGciOiJIUzI1NilsInR5cCl6lkpXVCJ9.eyJ1bmlxdWVfbmFtZSl6lkMyMDQyNTUxliwiaHR0cDovL3NjaG... 14/72

Hate Crimes - On campus

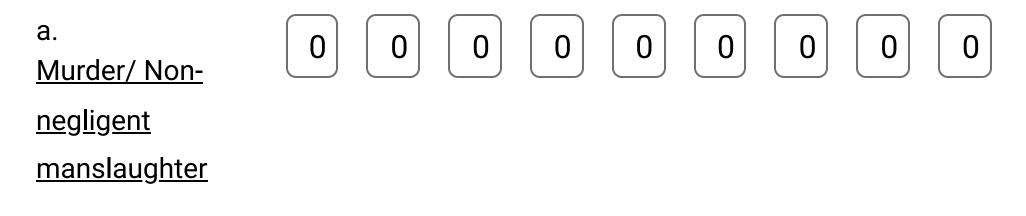
For the criminal offenses listed below, first enter the total number of <u>Hate Crimes</u> that were reported to have occurred <u>On campus</u>. Then break down each total by category of bias (e.g., race, religion).


YEAR 2022

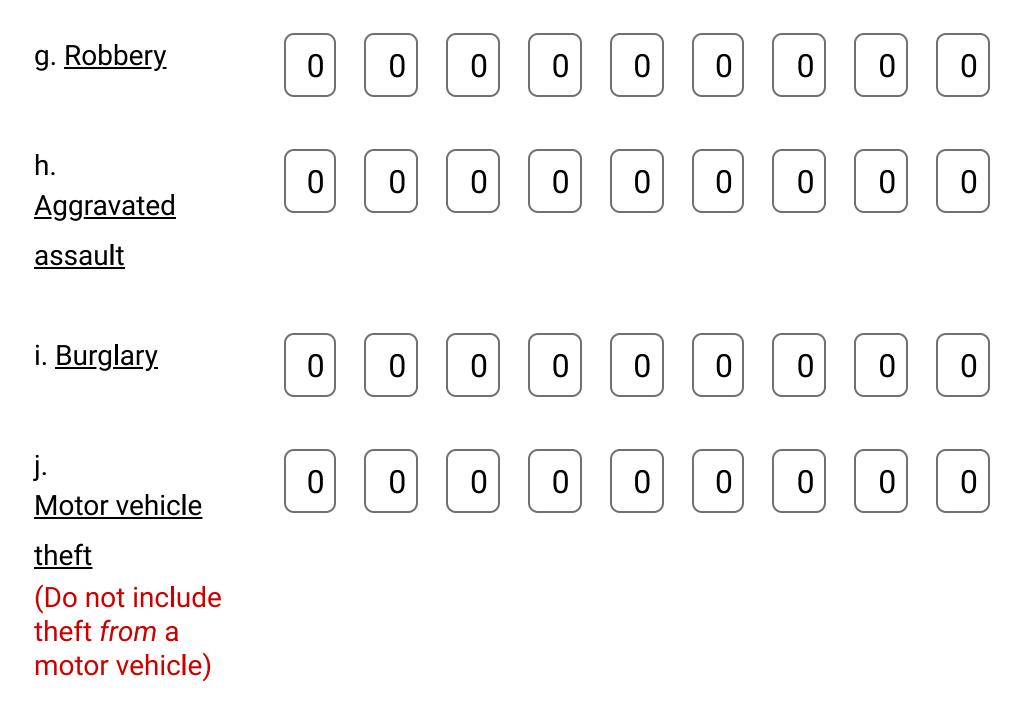
Criminal offense Total Occurrences of Hate crimes (Category of Bias for crimes)

Race ReligiosexualGendeGendeDisabilEthnicityation orientation Identity Origin

https://surveys.ope.ed.gov/campussafety/#/read-only-survey/204255001/crime?authToken=eyJhbGciOiJIUz11NilsInR5cCl6lkpXVCJ9.eyJ1bmIxdWVfbmFtZSl6lkMyMDQyNTUxliwiaHR0cDovL3NjaG... 15/72








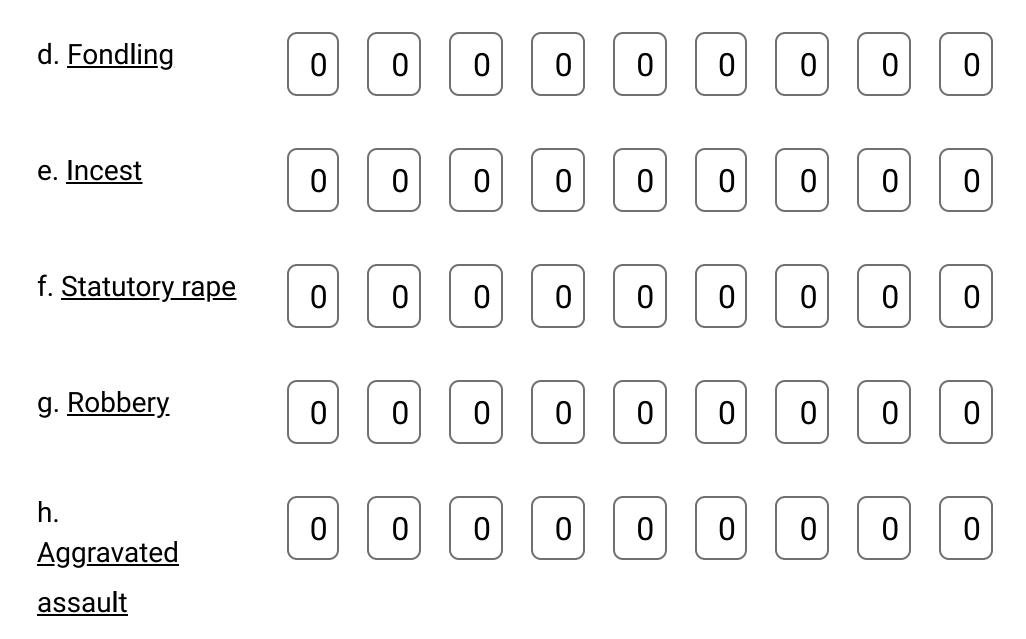



YEAR 2021

Criminal offense Total Occurrences of Hate crimes (Category of Bias for crimes)

Race ReligionexualGendeGendeDisabilityhnicityation orientation Identity Origin









YEAR 2020

Criminal offense Total Occurrences of Hate crimes (Category of Bias for crimes)

https://surveys.ope.ed.gov/campussafety/#/read-only-survey/204255001/crime?authToken=eyJhbGciOiJIUzI1NilsInR5cCl6lkpXVCJ9.eyJ1bmlxdWVfbmFtZSI6lkMyMDQyNTUxliwiaHR0cDovL3NjaG... 22/72

Race ReligionsexualGendeGendeDisabilityhnicityation orientation Identity Origin







Caveat:

If you have changed prior years' data, you must add a caveat explaining the change. Use the following format: "For (YEAR), Line (X) was changed from (A) to (B) because (REASON)."

Hate Crimes - Noncampus

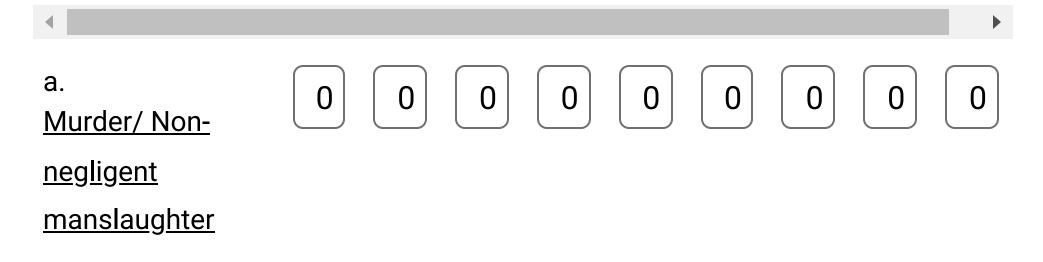
For the criminal offenses listed below, first enter the total number of <u>Hate Crimes</u> that were reported to have occurred in or on <u>Noncampus</u>

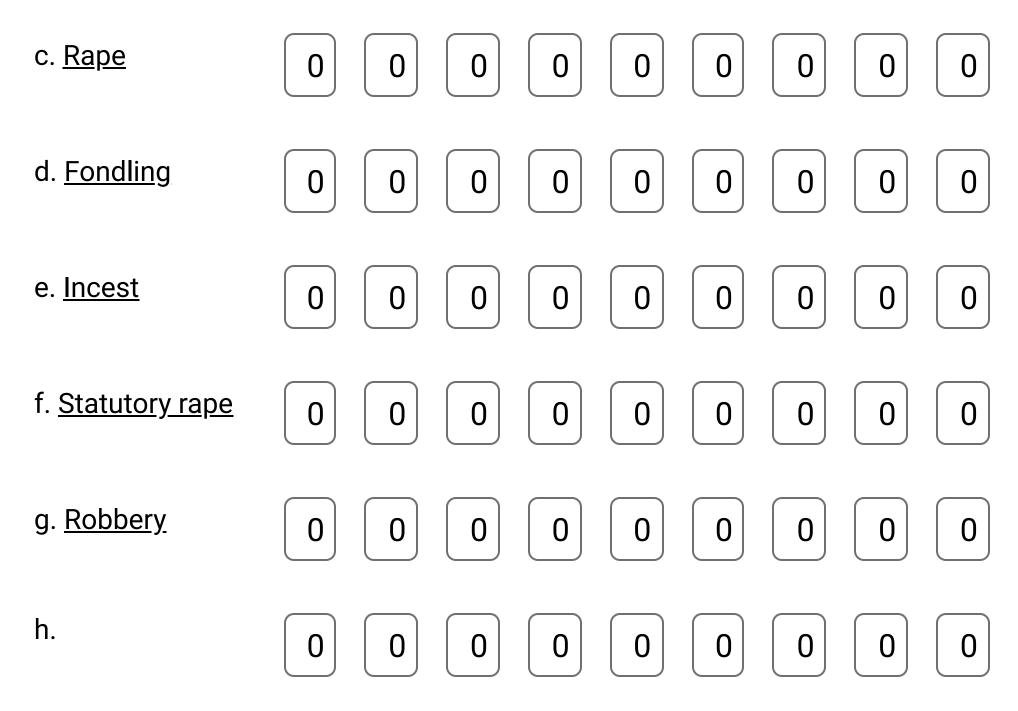
buildings or property. Then break down each total by category of bias (e.g., race, religion).

YEAR 2022

Criminal offense Total Occurrences of Hate crimes (Category of Bias for crimes)

Race ReligiosexualGendeGendeDisabilEthnicityation orientation Identity origin





<u>Aggravated</u>

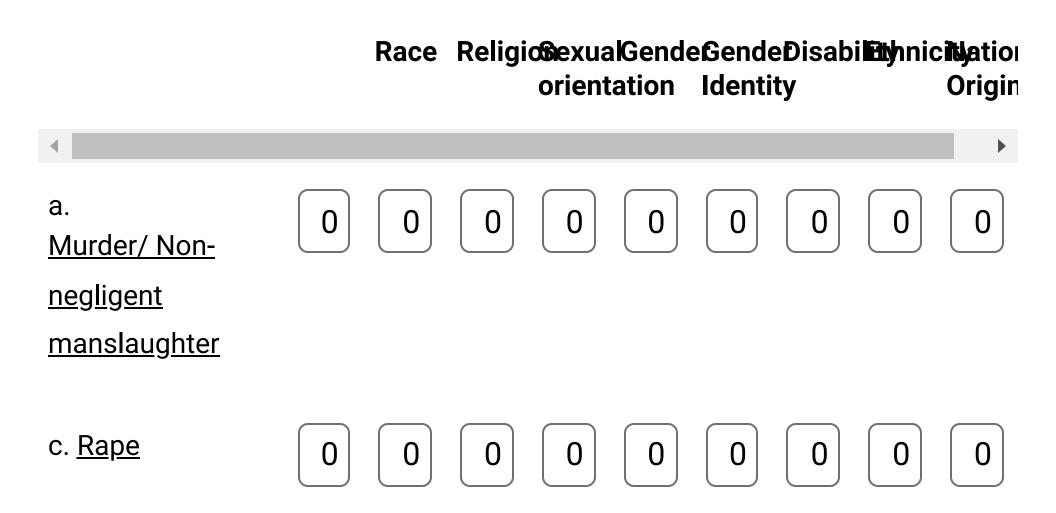
<u>assault</u>


i. Burglary 0 0 0 0 0 0 0 0 0 j. 0 0 0 0 0 0 0 0 0 Motor vehicle <u>theft</u> (Do not include theft from a motor vehicle)


k. <u>Arson</u>

YEAR 2021

Criminal offense Total Occurrences of Hate crimes (Category of Bias for crimes)









YEAR 2020

Criminal offense Total Occurrences of Hate crimes (Category of Bias for crimes)

https://surveys.ope.ed.gov/campussafety/#/read-only-survey/204255001/crime?authToken=eyJhbGciOiJIUzI1NilsInR5cCl6lkpXVCJ9.eyJ1bmlxdWVfbmFtZSI6lkMyMDQyNTUxliwiaHR0cDovL3NjaG... 34/72

Race ReligionsexualGendeGendeDisabilityhnicityation orientation Identity Origin





2023 Campus Safety and Security Survey



Caveat:

If you have changed prior years' data, you must add a caveat explaining the change. Use the following format: "For (YEAR), Line (X) was changed from (A) to (B) because (REASON)."

Hate Crimes - Public Property


For the criminal offenses listed below, first enter the total number of <u>Hate Crimes</u> that were reported to have occurred on <u>Public Property</u>. Then

break down each total by category of bias (e.g., race, religion).

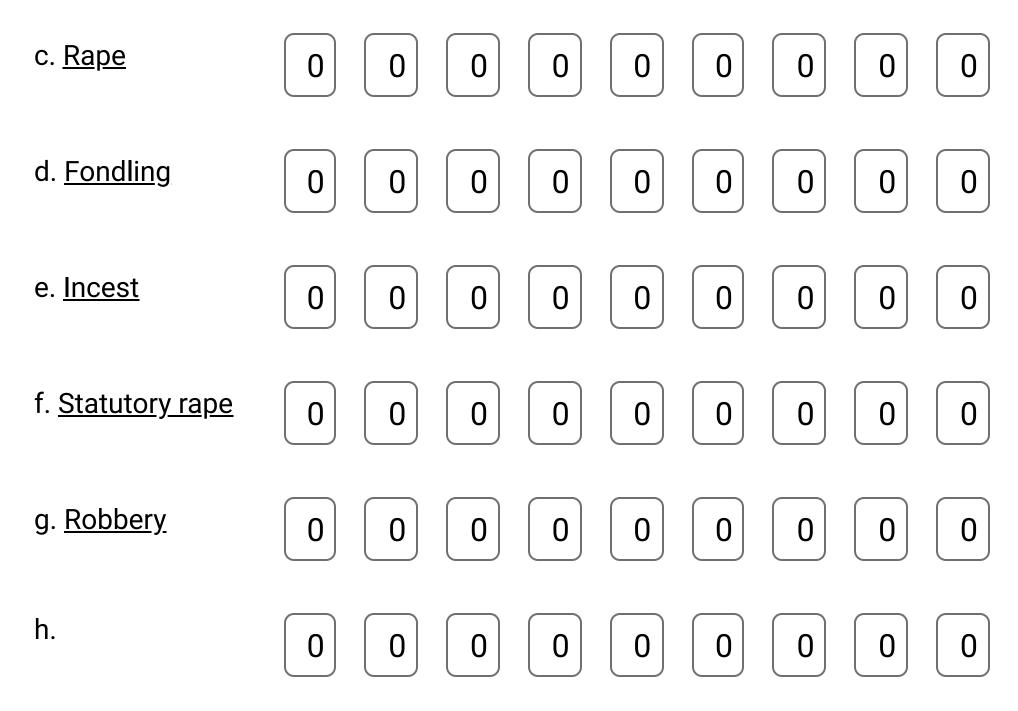
YEAR 2022

Criminal offense Total Occurrences of Hate crimes (Category of Bias for crimes)

Race ReligiosexualGendeGendeDisabiletyhnicityation orientation Identity Origin



2023 Campus Safety and Security Survey



<u>Aggravated</u>

<u>assault</u>

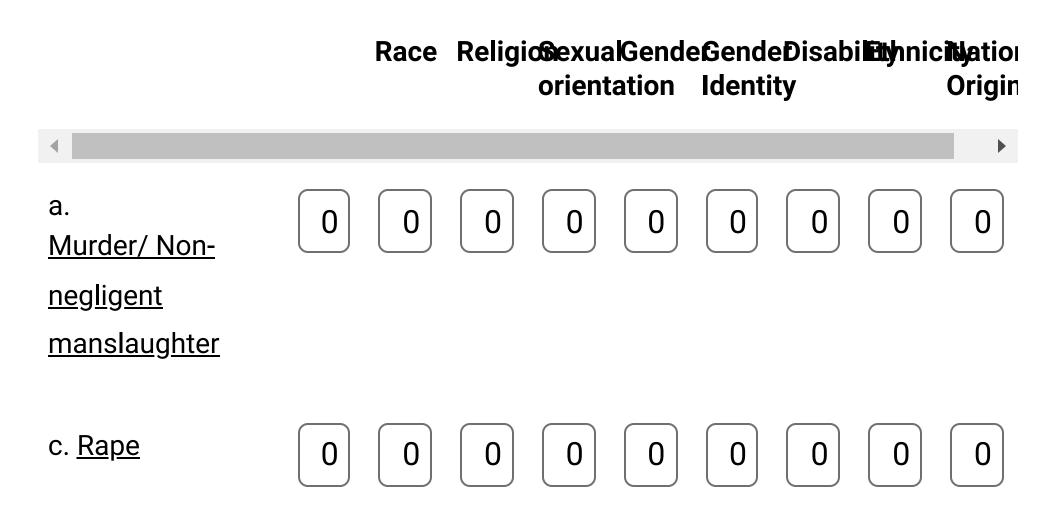
i. Burglary 0 0 0 0 0 0 0 0 0 j. 0 0 0 0 0 0 0 0 0 Motor vehicle <u>theft</u> (Do not include theft from a motor vehicle)

k. <u>Arson</u>


2023 Campus Safety and Security Survey




Criminal offense Total Occurrences of Hate crimes (Category of Bias for crimes)



2023 Campus Safety and Security Survey




2023 Campus Safety and Security Survey




YEAR 2020

Criminal offense Total Occurrences of Hate crimes (Category of Bias for crimes)

Race ReligionsexualGendeGendeDisabilityhnicityation orientation Identity Origin



2023 Campus Safety and Security Survey



2023 Campus Safety and Security Survey



Caveat:

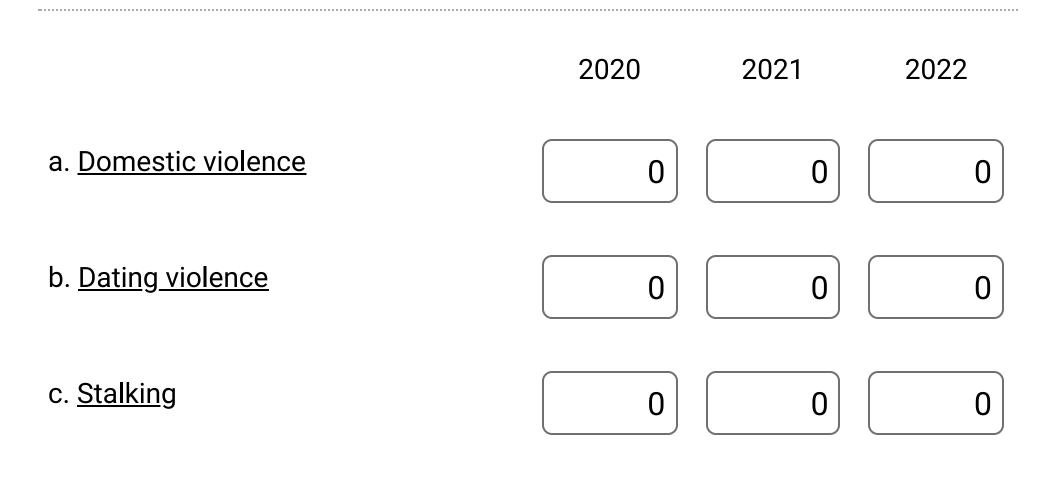
If you have changed prior years' data, you must add a caveat explaining the change. Use the following format: "For (YEAR), Line (X) was changed from (A) to (B) because (REASON)."

VAWA Offenses - On Campus

For each of the following crimes, enter the number reported to have occurred <u>On Campus</u>.

Crime

Total occurences On Campus



Caveat:

If you have changed prior years' data, you must add a caveat explaining the change. Use the following format: "For (YEAR), Line (X) was changed from (A) to (B) because (REASON)."

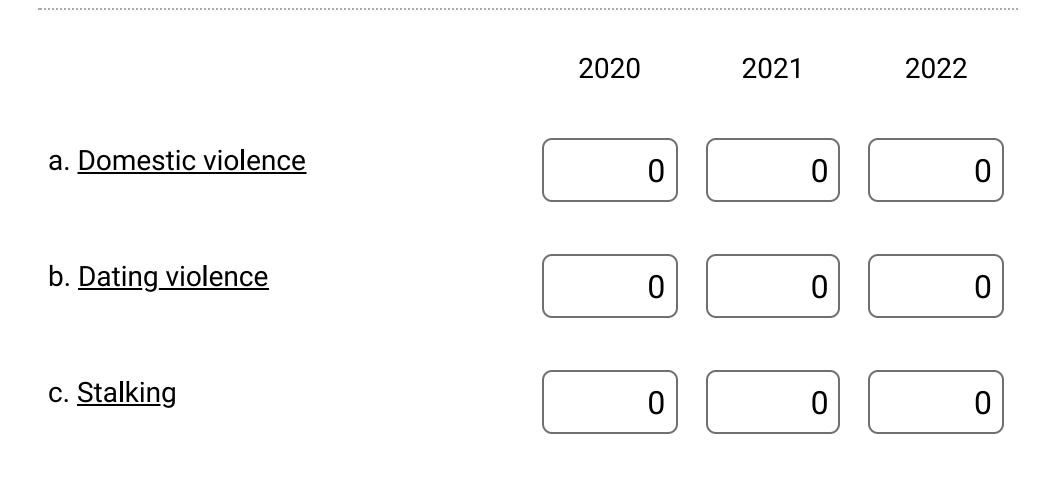
VAWA Offenses - Noncampus

For each of the following crimes, enter the number reported to have occurred in or on <u>Noncampus</u> buildings or property.

Crime

Total occurrences in or on

Noncampus buildings or property



Caveat: If you have changed prior years' data, you must add a caveat explaining the

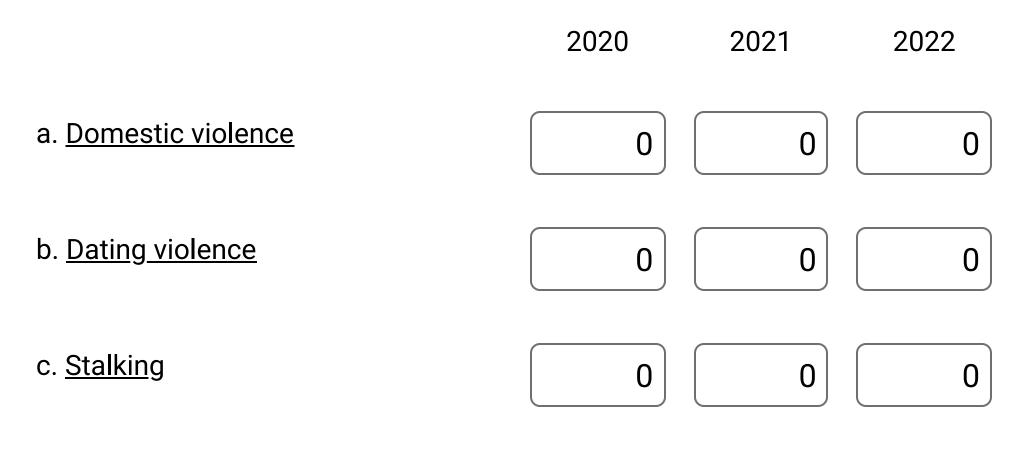
change. Use the following format: "For (YEAR), Line (X) was changed from (A) to (B) because (REASON)."

VAWA Offenses - Public Property

For each of the following crimes, enter the number reported to have occurred on <u>Public Property</u>.

Crime

Total occurences on Public Property



Caveat:

If you have changed prior years' data, you must add a caveat explaining the change. Use the following format: "For (YEAR), Line (X) was changed from (A) to (B) because (REASON)."


Arrests - On campus

Enter the number of <u>Arrests</u> for each of the following crimes that occurred <u>On Campus</u>.

Crime

Number of Arrests

2020 2021 2022



Please Note: Do NOT include drunkenness or driving under the influence in liquor law violations.

Caveat: If you have changed prior years' data, you must add a caveat explaining the

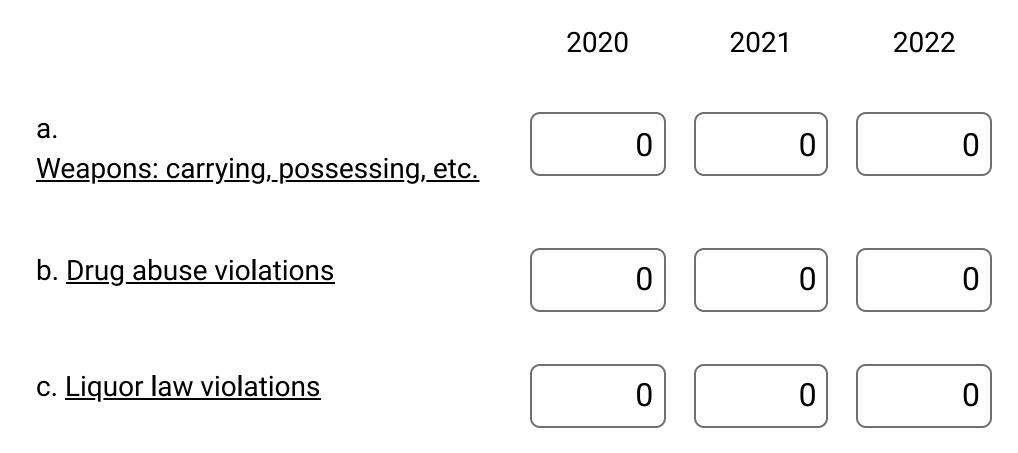
change. Use the following format: "For (YEAR), Line (X) was changed from (A) to (B) because (REASON)."

Arrests - Noncampus

Enter the number of <u>Arrests</u> for each of the following crimes that occurred in or on <u>Noncampus</u> buildings or property.

Crime

Number of Arrests



Please Note: Do NOT include drunkenness or driving under the influence in liquor law violations.

Caveat:

If you have changed prior years' data, you must add a caveat explaining the change. Use the following format: "For (YEAR), Line (X) was changed from (A) to (B) because (REASON)."

Arrests - Public Property

Enter the number of Arrests for each of the following crimes that occurred on

Public Property.

Crime	Number of Arrests
	2020 2021 2022
a. <u>Weapons: carrying, possessing, etc.</u>	0 0 0
b. <u>Drug abuse violations</u>	0 0 0
c. <u>Liquor law violations</u>	0 0 0

Please Note: Do NOT include drunkenness or driving under the influence in liquor law violations.

Caveat:

If you have changed prior years' data, you must add a caveat explaining the change. Use the following format: "For (YEAR), Line (X) was changed from (A) to (B) because (REASON)."

Disciplinary Actions - On Campus

Enter the number of persons <u>referred for disciplinary action</u> for crimes that

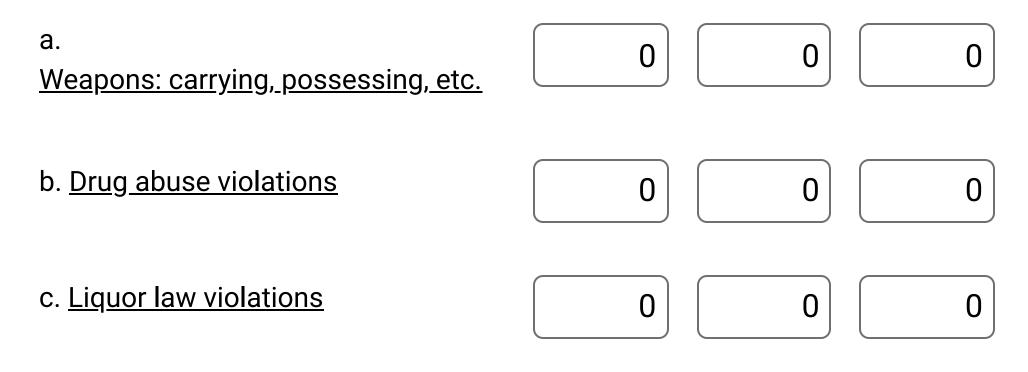
occurred On Campus for each of the following categories.

Do not include disciplinary actions that were strictly for school policy violations.

If the disciplinary action is the result of an arrest, please do not count it here; count the violation as 1 arrest.

Crime Number of persons referred for Disciplinary Action

2020 2021 2022



Please Note: Do NOT include drunkenness or driving under the influence in liquor law violations.

Caveat: If you have changed prior years' data, you must add a caveat explaining the

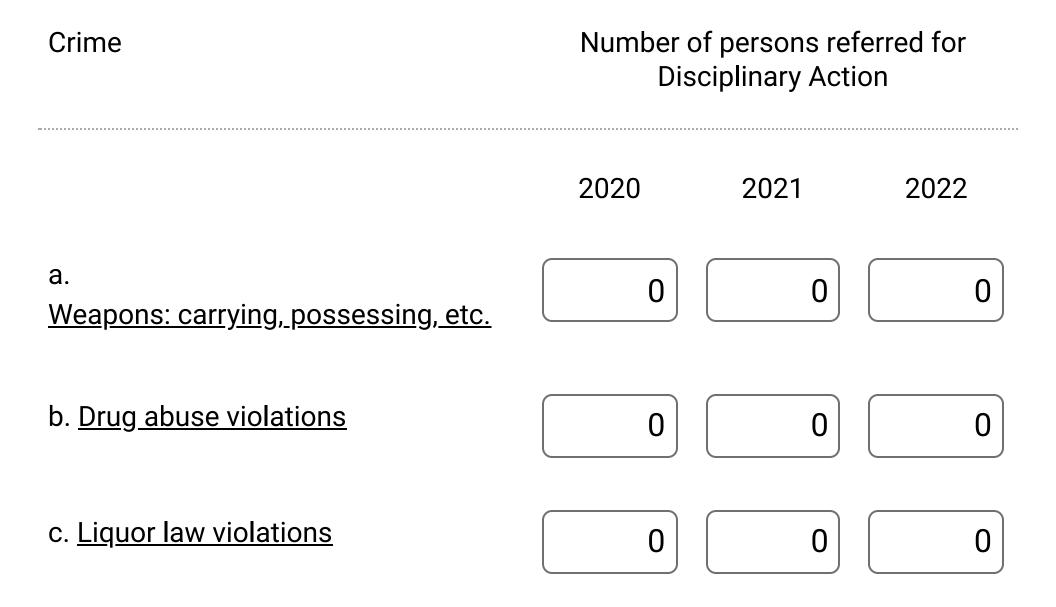
change. Use the following format: "For (YEAR), Line (X) was changed from (A) to (B) because (REASON)."

Disciplinary Actions - Noncampus

Enter the number of persons <u>referred for disciplinary action</u> for crimes that occurred in or on <u>Noncampus</u> buildings or property for each of the following categories. Do not include disciplinary actions that were strictly for school policy

Do not include disciplinary actions that were strictly for school policy violations.

If the disciplinary action is the result of an arrest, please do not count it here; count the violation as 1 arrest.



Please Note: Do NOT include drunkenness or driving under the influence in liquor law violations.

Caveat:

If you have changed prior years' data, you must add a caveat explaining the change. Use the following format: "For (YEAR), Line (X) was changed from (A) to (B) because (REASON)."

https://surveys.ope.ed.gov/campussafety/#/read-only-survey/204255001/crime?authToken=eyJhbGciOiJIUz11NilsInR5cCl6lkpXVCJ9.eyJ1bmlxdWVfbmFtZSl6lkMyMDQyNTUxliwiaHR0cDovL3NjaG....67/72

Disciplinary Actions - Public Property

Enter the number of persons <u>referred for disciplinary action</u> for crimes that


occurred on <u>Public Property</u> for each of the following categories.

Do not include disciplinary actions that were strictly for school policy violations.

If the disciplinary action is the result of an arrest, please do not count it here; count the violation as 1 arrest.

Crime Number of persons referred for Disciplinary Action

2020 2021 2022



Please Note: Do NOT include drunkenness or driving under the influence in liquor law violations.

Caveat: If you have changed prior years' data, you must add a caveat explaining the

change. Use the following format: "For (YEAR), Line (X) was changed from (A) to (B) because (REASON)."

Unfounded Crimes

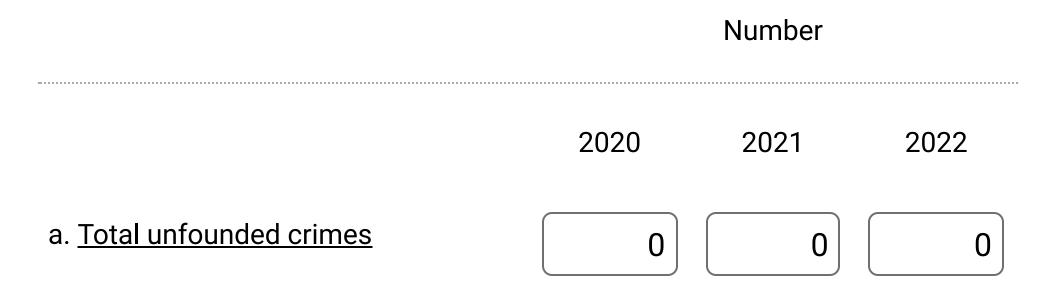
Of those crimes that occurred On Campus, in

On-campus Student Housing Facilities, on or in Noncampus property or

buildings, and on <u>Public Property</u>, enter the number of crimes that were unfounded.

The total number of unfounded crimes should include all criminal offenses,

hate crimes, domestic violence, dating violence, or stalking incidents that have been unfounded. Arrests and disciplinary actions cannot be unfounded.



Please Note: If a reported crime is investigated by law enforcement authorities and found to be false or baseless, the crime is "unfounded." Only sworn or commissioned law enforcement personnel may unfound a crime.

Count unfounded crimes in the year in which they were originally reported.

Caveat:

If you have changed prior years' data, you must add a caveat explaining the change. Use the following format: "For (YEAR), Line (X) was changed from (A) to (B) because (REASON)."